MID-BASS **MB12G301**

Professional Low Frequency Transducer

High efficiency 12" mid-bass. Very high sensitivity, excellent linearity and very low distortion.

Voice coil construction, suspensions and cone materials designed to survive at 400 Watt RMS power.

PART NUMBER **11100017**

Features

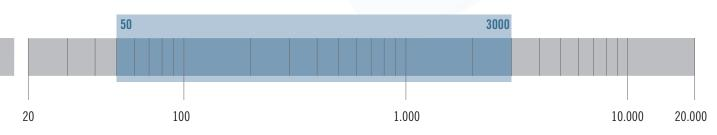
- 3-inch inside-outside aluminum voice coil
- 800 Watt continuous program power handling
- 98 dB Sensitivity
- 50 Hz 3 kHz Frequency range
- M-roll surround and exponential cone geometry

Applications

A very light moving mass, a curve response linear above 3 kHz makes the MB12G301 a very good solution for high quality two or three way system.

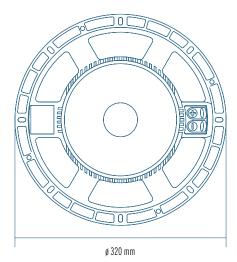
The aluminum voice coil guarantee a very high efficiency in conjunction to a proper Q factor for a good bass response.

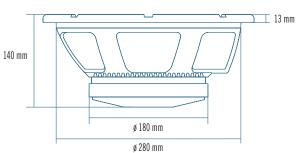


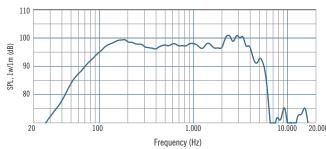




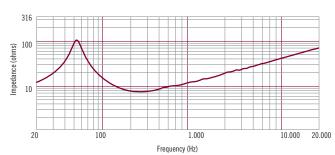








Frequency response curve of the loudspeaker taken in a hemispherical, free field environment and mounted in a closed box with an internal volume of 600 litres (21,2 cu.ft) enclosing the rear of the driver.



Impedance magnitude curve measured in free air.

General Specifications

Nominal Diameter	300/12	mm/inch
Rated Impedance	8	ohm
Program Power ¹	800	Watts
Power handling capacity ²	400	Watts
Sensitivity ³	98	dB
Frequency Range	50 - 3000	
Effective Piston Diameter	260/10.2	mm/inch
Max Excursion Before Damage (peak to peak)	38/1.49	mm/inch
Minimum Impedance	7.2	ohm
Voice Coil Diameter	76/3	mm/inch
Voice Coil Material	Aluminium	
Voice Coil Winding Depth	16/0.6	mm/inch
Number of layers	2	
Kind of layer	inside/outside	
Top Plate Thickness	10/0.4	
Cone Material	No pressed pulp	
Cone Design	Curved	
Surround Material	Polycotton	
Surround Design	M - roll	

Thiele - Small Parameters 4

Resonance frequency	Fs	53	Hz
DC resistance	Re	5.4	ohm
Mechanical factor	Qms	4.7	
Electrical factor	Qes	0.28	
Total factor	Qts	0.27	
BL Factor	BL	17	T · m
Effective Moving Mass	Mms	48	gr
Equivalent Cas air load	Vas	72	liters
Effettive piston area	Sd	0.053	m2
Max. linear excursion (mathematical) 5	Xmax	5.5	mm
Voice - coil inductance @ 1KHz	Le1K	0.7	mH
Half-space efficiency	Eff	3.69	%

Mounting Information

Overall Diameter	320/12.6	mm/inch	
Bolt Circle Diameter	293 - 304	mm/inch	
Bolt Hole Diameter	6.5/0.3	mm/inch	
Front Mount Baffle Cut-out	282/11.1	mm/inch	
Rear Mount Baffle Cut-out	284/11.2	mm/inch	
Depth	138/5.4	mm/inch	
Volume occupied by the driver ⁶	2.6	liters/ft3	

Shipping Information

Net Weight	7.3/16.2	Kg/Lbs
Shipping Weight	8.1/18.0	Kg/Lbs

Notes to Specifications

1 Program Power is defined as 3 dB greater than AES power. - 2 AES standard. - 3 Sensitivity measurement is based on a 100-500Hz pink noise signal with input power of 2.83V @ 8 0hms. - 4 Thiele-Small parameters are measured after a 2 hour warm up period running the loudspeaker at full power handling capacity. - 5 The maximum linear excursion is calculated as: (Hvc - Hg)/2 + Hg/4 where Hvc is the voice coil depth and Hg the gap depth. - 6 Calculated for front mounting on 18 mm thick board.