

CIS400 TWO-WAY CEILING MONITOR

DESCRIPTION

The CIS400 is a complete two-way bass-reflex flush-mount loudspeaker assembly designed for fixed installations into typical ceiling plenum spaces. Employing a unique HF waveguide design, the CIS400 delivers superior dispersion and pattern control over conventional coaxial designs. The waveguide integrates the HF driver with a 6.5" LF driver optimized for smooth frequency response and seamless transition through the crossover point. The result is extraordinary acoustic performance not generally associated with a commercial ceiling speaker in this price range.

The CIS400 is supplied fully assembled, complete with a sealed zinccoated steel backcan and cam-style installation clamps. The metal enclosure includes a recessed Euroblock input connector with detachable mating plug, concealed behind a hinged metal cover plate. A welded tab is provided for seismic restraint. Two steel T-Bar support channels are provided to facilitate installation to a standard tile ceiling. Also supplied is a steel split C-ring, which serves to disperse the clamping pressure of the mounting cams.

The CIS400 is supplied with an integral 70/100V line transformer rated to a maximum of 40 watts. Power is adjustable by means of a recessed rotary switch on the front bezel, and allows selection of 40, 20, 10 and 5 watt taps. A second recessed rotary switch is provided to engage a 16-Ohm tap for use with low-impedance amplifiers, or a 150 Hz high-pass filter.

The speaker assembly is shipped with a detachable plastic cover fitted over the transducers inside the bezel. This protective cover protects the drivers from damage during installation and also serves as a paint cover, allowing convenient spray painting to match interior décor. A powder-coated perforated steel grille is supplied, and easily installed once the desired Tap Selector and Full-Range/ High-Pass switches have been set.

The entire assembly is fully tested at the time of manufacture and is warranted to be free from defects in materials and workmanship for a period of five years from the date of purchase. The speaker is designed for use in ceiling plenum spaces and meets UL 1480 and UL 2043 regulations governing signaling devices and plenum applications.



Features

- 6.5" cast steel basket, high-efficiency carbon fiber woofer
- 110° x 110° constant directivity horn with Ferrofluid[®] cooled, 1" Neodymium dome tweeter
- Built-in LICC low-inductance passive crossover with high frequency dynamic protection
- Lightweight, UV/weather resistant, high density polystyrene
- Integrated mounting system and hardware included
- UL/cUL/CE listed

Applications

- Meeting Rooms
- Hotels
- Houses of Worship
- Courtrooms
- Multizone Paging/Music Systems
- Boardrooms
- Multi-Purpose Facilities
- Eastern Acoustic Works | One Main Street | Whitinsville, MA 01588 USA | TEL toll free within US/Canada 888.337.7404 TEL outside US 425.892.6503 | FAX 425.485.1152 | Page 1 of 6



CIS400 TWO-WAY CEILING MONITOR

SPECIFICATIONS

SYSTEM

3131EIVI	
Freq. Range (–10 dB):70 Hz–22 kHz	
Freq. Response (–3 dB):89 Hz–20 k	Hz
Horizontal Coverage Angle (–6 dB) 1 kHz to 6 kHz	: 110° averaged
Vertical Coverage Angle (–6 dB): 1 1 kHz to 6 kHz	10° averaged
System Sensitivity:92 dB, 1W @ 1m	1
Rated Maximum SPL:107 dB @ 1m	
System Input Power Rating:120W p	oeak, 60W program, 40W long term
Transformer Taps 70V: 5W, 10W, 20W, 40W 100V: 10W, 20W, 40W	
Operation in Low-Impedance Mod Frequency Response:89 Hz–20 kHz	
Control Features Front-mounted Rotary Switch: F High Pass (70/100 Volt Systems) Full Range (16 ohm, Low-Impedand Systems)	Full Range (70/100 Volt Systems) se
Front-mounted Rotary Switch: S	Secondary Tap Positions
Crossover: 2.0 kHz	

TRANSDUCERS
Low-Frequency:6.5 in/165 mm polypropylene woofer
High-Frequency:1 in/25 mm damped cloth Neodymium dome tweeter
PHYSICAL
Enclosure:2-way, front loaded
Bezel Material:UL94V-0 rated material
Rear Enclosure Material:Steel
Grille:Perforated metal with weather-resistant coating
Safety Features:Rear safety loop located at rear of enclosure for attachment of load bearing safety strap
Safety Agency Ratings UL1480:General Signaling Fire Standard UL2043:Fire Tests for Heat and Visible Smoke Release for Discrete Products and Their Accessories in Air-handling Spaces
Input/Output Connectors:Removable locking connector with screw-down terminals. Two input terminals and two loop-thru output terminals.
Dimensions (Diameter x Height): 11.8 in/300 mm x 6.6 in/168 mm Front of Ceiling Tile to Back of Can: 5.6 in/142 mm Cutout Size: 10.8 in/274 mm
Net Weight: 7.9 lb/3.6 kg
Included Accessories:Grille, Support Rails, C-Ring, Removable Locking Connector, Cut-out Template, Paint Shield



200Hz 250Hz

315Hz

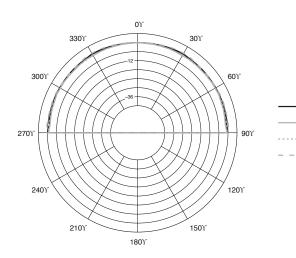
400Hz

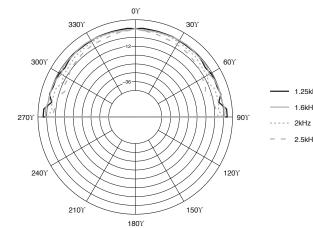
1.25kHz

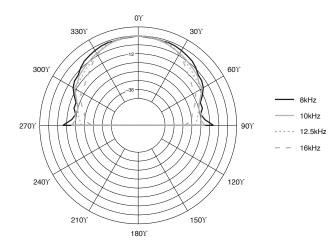
1.6kHz

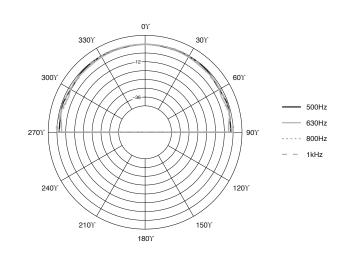
2.5kHz

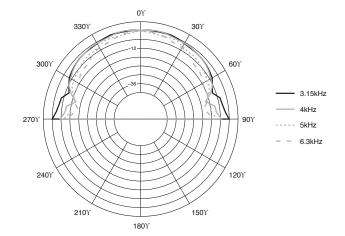
CIS400 HORIZONTAL POLARS



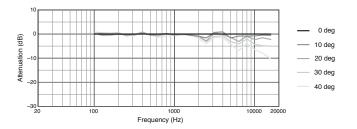








CIS400 HORIZONTAL OFF-AXIS FREQUENCY RESPONSE






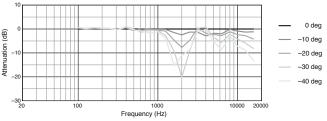
240Y

300Y

270Y

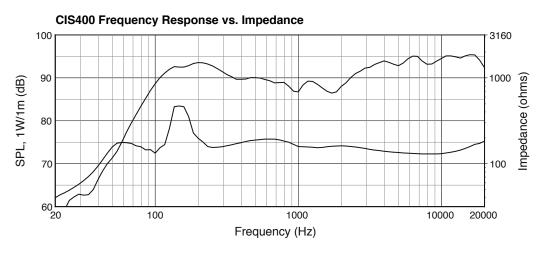
CIS400 TWO-WAY CEILING MONITOR



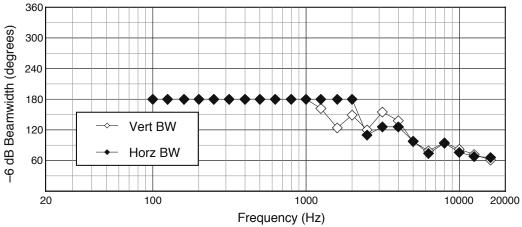




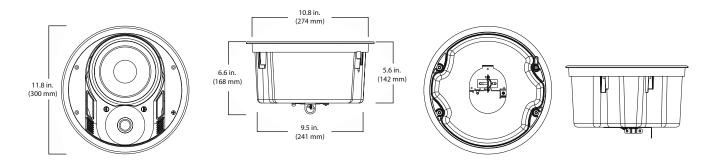
CIS400 FREQUENCY RESPONSE







CIS400 DIMENSIONS





CSI PRODUCT SPECIFICATIONS FOR DESIGNERS, SPECIFIERS, AND CONSULTANTS

(Also known as "A&E Specifications")

The following are "Part 2 Products" CSI-type specifications. It is assumed that "Part 1 General – Administrative and Procedures" and "Part 3 Execution – Installation and Maintenance" are part of an overall audio system or project specification.

PART 2 PRODUCTS

2.01 Approved Manufacturer/Product

- A. EAW Commercial, One Main Street, Whitinsville, MA 01588 USA
- B. Model number: CIS400

2.02 Design

- A. Configuration: Two-Way Ceiling Speaker
- B. LF Sub-section: 6.5 in. polypropylene low-frequency driver
- C. HF Sub-section: 1 in. damped cloth Neodymium dome high-frequency driver

2.03 Acoustical Properties

- A. Nominal Dispersion Angle (-6 dB points)
 - 1. Horizontal: 110° averaged 1 kHz to 6 kHz
 - 2. Vertical: 110° averaged 1 kHz to 6 kHz
- B. Axial Frequency Response (-3 dB points):
 - 89 Hz 20 kHz
- C. Axial Frequency Range (-10 dB points):
 - 70 Hz 22 kHz
- D. Axial Sensitivity (dB SPL/1 W @ 1 m): 92 dB
- E. Power Handling (recommended amplifier power¹):
 - 120 W
- F. Nominal Impedance:
 - 16 ohms (Full-Range 16 Ohms position)

2.04 Physical Properties

- A. Enclosure Shape: Circular
- B. Enclosure Material: UL94V-0 rated bezel with steel back can
- C. Enclosure Finish: White paintable finish
- D. Connectors: Four-position Phoenix-style locking connector with screw-down terminals
- E. Mounting/Suspension Hardware:
 - Two support rails One C-Ring

Four built-in cam-style installation clamps

- Grille: Perforated metal with weather-resistant coating
- G. Dimensions
 - 1. Diameter: 11.8 in/300 mm
 - 2. Height: 6.6 in/168 mm
- 3. Cutout Size: 10.8 in/274 mm
- H. Weight

F.

1. Net Weight: 7.9 lb/3.6 kg

¹ Recommended amplifier power is a power capability value that should be taken as a guide.